Product data sheet

1. General description

5.0SMDJ series, 5000W transient voltage suppressor (TVS) in SMC package, designed to protect electronic circuits against damage induced by lightning surges or other transient voltage events.

2. Features and benefits

- Peak pulse power 5000W @ 10/1000µs waveform
- Excellent clamping capability
- · Low incremental surge resistance
- Surface mount package for easy assembly and PCB space-saving
- IEC 61000-4-2 ESD 30kV (Air), 30kV (Contact)
- EFT protection of data lines in accordance with IEC 61000-4-4
- Guaranteed high temperature for reflow soldering: 260°C/10sec
- Mold compound complies to UL94V-0 flammability classification
- Meets MSL level 1, per J-STD-020, Pb-free lead finish
- · Halogen free and RoHS compliant

Bi-directional Cathode — Anode Uni-directional



- Power supplies
- · Industrial applications
- · Power management circuits
- I/O interfaces



4. Ordering information

Type number	Package name	Orderable part number	Packing method	Small packing quantity	Package version	Package issue date
5.0SMDJxxxXX	SMC	5.0SMDJxxxXXJ	Tape and reel	3000	SMCJ	18-Oct-2020
eg. 5.0SMDJ64CA	SMC	5.0SMDJ64CAJ	Tape and reel	3000	SMCJ	18-Oct-2020

5. Absolute maximum ratings

In accordance with the Absolute Maximum Rating System (IEC 60134). T_i = 25 °C unless otherwise specified.

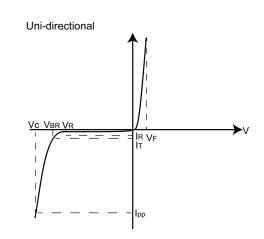
Symbol	Parameter	Conditions	Values	Unit			
Absolute	Absolute maximum rating						
P _{PPM}	peak pulse power	[1]	5000	W			
$P_{M(AV)}$	steady state power dissipation	on infinite heatsink at T _a = 50 °C	6.5	W			
I _{FSM}	peak forward surge current	t _p = 8.3 ms; single half sine-wave pulse; duty cycle = 4 pulses per minute maximum; unidirectional units only	300	А			
V_{F}	forward on-state voltage	I _F = 100 A; unidirectional units only	5	V			
T _{stg}	storage temperature range		-55 to 150	°C			
T _j	operating temperature range		-55 to 150	°C			
$R_{\text{th(j-l)}}$	thermal resistance from junction to lead		14	K/W			
$R_{\text{th(j-a)}}$	thermal resistance from junction to ambient free air	[2]	70	K/W			

- [1] In accordance with IEC 61643-321 (10/1000 µs current waveform).
- [2] Device mounted on an FR4 PCB, single-sided copper, tin plated and standard footprint.

6. Characteristics

 T_i = 25 °C unless otherwise specified.

PN (Uni)	PN (Bi)	Reverse Stand off Voltage V _R	Breakdown Voltage V _{BR} @ I _T (V)			Max. Clamping Voltage V _c @ I _{pp}	Max. Peak Pulse Current Ipp	Reverse Leakage I _R @ V _R	Marking	
		(V)	Min	Max		(V)	(A)	(µA)	Uni	Bi
5.0SMDJ12A	5.0SMDJ12CA	12	13.3	14.7	1	19.9	252	1	5S012J	5S012J
5.0SMDJ13A	5.0SMDJ13CA	13	14.4	15.9	1	21.5	233	1	5S013J	5S013J
5.0SMDJ14A	5.0SMDJ14CA	14	15.6	17.2	1	23.2	216	1	5S014J	5S014J
5.0SMDJ15A	5.0SMDJ15CA	15	16.7	18.5	1	24.4	205	1	5S015J	5S015J
5.0SMDJ16A	5.0SMDJ16CA	16	17.8	19.7	1	26	193	1	5S016J	5S016J
5.0SMDJ17A	5.0SMDJ17CA	17	18.9	20.9	1	27.6	181	1	5S017J	5S017J
5.0SMDJ18A	5.0SMDJ18CA	18	20	22.1	1	29.3	172	1	5S018J	5S018J
5.0SMDJ20A	5.0SMDJ20CA	20	22.2	24.5	1	32.4	155	1	5S020J	5S020J
5.0SMDJ22A	5.0SMDJ22CA	22	24.4	26.9	1	35.5	141	1	5S022J	5S022J
5.0SMDJ24A	5.0SMDJ24CA	24	26.7	29.5	1	38.9	129	1	5S024J	5S024J
5.0SMDJ26A	5.0SMDJ26CA	26	28.9	31.9	1	42.1	119	1	5S026J	5S026J
5.0SMDJ28A	5.0SMDJ28CA	28	31.1	34.4	1	45.4	110	1	5S028J	5S028J
5.0SMDJ30A	5.0SMDJ30CA	30	33.3	36.8	1	48.4	103	1	5S030J	5S030J
5.0SMDJ33A	5.0SMDJ33CA	33	36.7	40.6	1	53.3	93.9	1	5S033J	5S033J
5.0SMDJ36A	5.0SMDJ36CA	36	40	44.2	1	58.1	86.1	1	5S036J	5S036J
5.0SMDJ40A	5.0SMDJ40CA	40	44.4	49.1	1	64.5	77.6	1	5S040J	5S040J
5.0SMDJ43A	5.0SMDJ43CA	43	47.8	52.8	1	69.4	72.1	1	5S043J	5S043J
5.0SMDJ45A	5.0SMDJ45CA	45	50	55.3	1	72.7	68.8	1	5S045J	5S045J
5.0SMDJ48A	5.0SMDJ48CA	48	53.3	58.9	1	77.4	64.7	1	5S048J	5S048J
5.0SMDJ51A	5.0SMDJ51CA	51	56.7	62.7	1	82.4	60.7	1	5S051J	5S051J
5.0SMDJ54A	5.0SMDJ54CA	54	60	66.3	1	87.1	57.5	1	5S054J	5S054J
5.0SMDJ58A	5.0SMDJ58CA	58	64.4	71.2	1	93.6	53.5	1	5S058J	5S058J
5.0SMDJ60A	5.0SMDJ60CA	60	66.7	73.7	1	96.8	51.7	1	5S060J	5S060J
5.0SMDJ64A	5.0SMDJ64CA	64	71.1	78.6	1	103	48.6	1	5S064J	5S064J
5.0SMDJ70A	5.0SMDJ70CA	70	77.8	86	1	113	44.3	1	5D070J	5D070J
5.0SMDJ75A	5.0SMDJ75CA	75	83.3	92.1	1	121	41.4	1	5D075J	5D075J
5.0SMDJ78A	5.0SMDJ78CA	78	86.7	95.8	1	126	39.7	1	5D078J	5D078J
5.0SMDJ85A	5.0SMDJ85CA	85	94.4	104	1	137	36.5	1	5D085J	5D085J
5.0SMDJ90A	5.0SMDJ90CA	90	100	111	1	146	34.3	1	5D090J	5D090J
5.0SMDJ100A	5.0SMDJ100CA	100	111	123	1	162	30.9	1	5D100J	5D100J
5.0SMDJ110A	5.0SMDJ110CA	110	122	135	1	177	28.3	1	5D110J	5D110J
5.0SMDJ120A	5.0SMDJ120CA	120	133	147	1	193	26	1	5D120J	5D120J
5.0SMDJ130A	5.0SMDJ130CA	130	144	159	1	209	24	1	5D130J	5D130J
5.0SMDJ150A	5.0SMDJ150CA	150	167	185	1	243	20.6	1	5D150J	5D150J
5.0SMDJ160A	5.0SMDJ160CA	160	178	197	1	259	19.3	1	5D160J	5D160J
5.0SMDJ170A	5.0SMDJ170CA	170	189	209	1	275	18.2	1	5D170J	5D170J



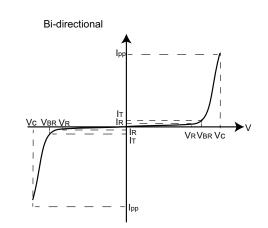
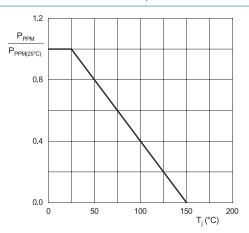


Fig. 1. I-V curve characteristics; Uni-directional





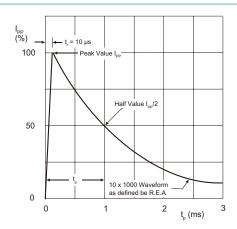


Fig. 3. Peak pulse power derating curve

Fig. 4. Pulse waveform

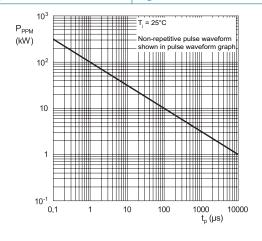
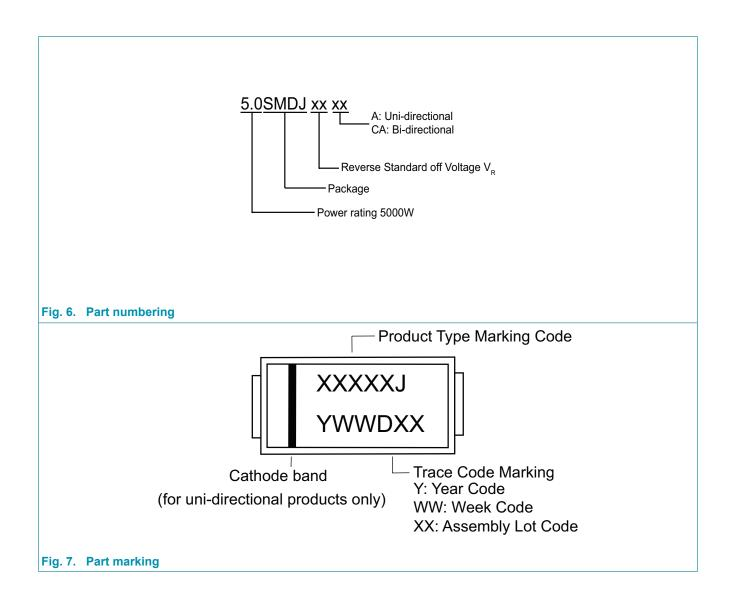
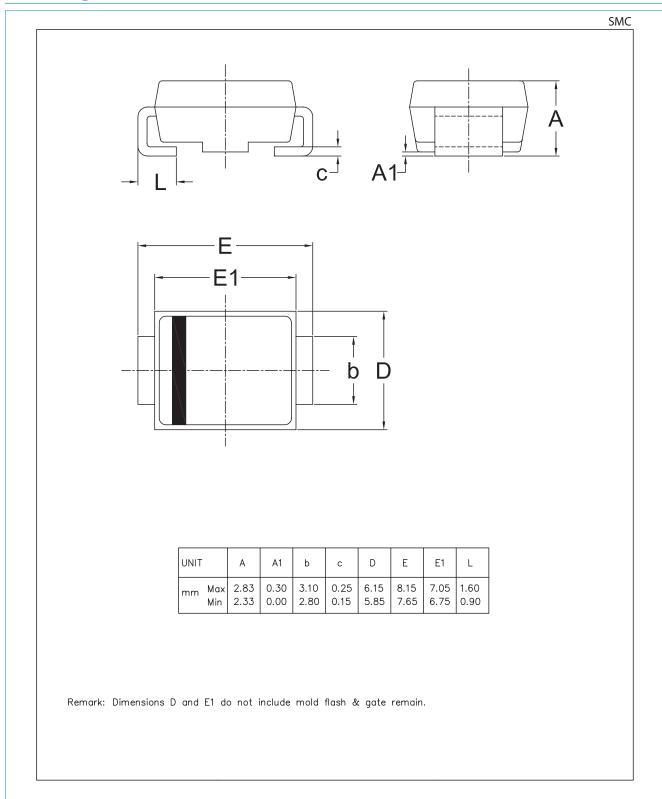


Fig. 5. Peak pulse power rating curve



7. Package outline



8. Legal information

Data sheet status

Document status [1][2]	Product status [3]	Definition
Objective [short] data sheet	Development	This document contains data from the objective specification for product development.
Preliminary [short] data sheet	Qualification	This document contains data from the preliminary specification.
Product [short] data sheet	Production	This document contains the product specification.

- Please consult the most recently issued document before initiating or completing a design.
- [2] The term 'short data sheet' is explained in section "Definitions".
- The product status of device(s) described in this document may have changed since this document was published and may differ in case of multiple devices. The latest product status information is available on the Internet at URL http://www.ween-semi.com.

Definitions

Draft — The document is a draft version only. The content is still under internal review and subject to formal approval, which may result in modifications or additions. WeEn Semiconductors does not give any representations or warranties as to the accuracy or completeness of information included herein and shall have no liability for the consequences of use of such information.

Short data sheet — A short data sheet is an extract from a full data sheet with the same product type number(s) and title. A short data sheet is intended for quick reference only and should not be relied upon to contain detailed and full information. For detailed and full information see the relevant full data sheet, which is available on request via the local WeEn Semiconductors sales office. In case of any inconsistency or conflict with the short data sheet, the full data sheet shall prevail.

Product specification — The information and data provided in a Product data sheet shall define the specification of the product as agreed between WeEn Semiconductors and its customer, unless WeEn Semiconductors and customer have explicitly agreed otherwise in writing. In no event however, shall an agreement be valid in which the WeEn Semiconductors product is deemed to offer functions and qualities beyond those described in the Product data sheet.

Disclaimers

Limited warranty and liability — Information in this document is believed to be accurate and reliable. However, WeEn Semiconductors does not give any representations or warranties, expressed or implied, as to the accuracy or completeness of such information and shall have no liability for the consequences of use of such information. WeEn Semiconductors takes no responsibility for the content in this document if provided by an information source outside of WeEn Semiconductors.

In no event shall WeEn Semiconductors be liable for any indirect, incidental, punitive, special or consequential damages (including - without limitation - lost profits, lost savings, business interruption, costs related to the removal or replacement of any products or rework charges) whether or not such damages are based on tort (including negligence), warranty, breach of contract or any other legal theory.

Notwithstanding any damages that customer might incur for any reason whatsoever, WeEn Semiconductors' aggregate and cumulative liability towards customer for the products described herein shall be limited in accordance with the *Terms and conditions of commercial sale* of WeEn Semiconductors.

Right to make changes — WeEn Semiconductors reserves the right to make changes to information published in this document, including without limitation specifications and product descriptions, at any time and without notice. This document supersedes and replaces all information supplied prior to the publication hereof.

Suitability for use — WeEn Semiconductors products are not designed, authorized or warranted to be suitable for use in life support, life-critical or safety-critical systems or equipment, nor in applications where failure or malfunction of an WeEn Semiconductors product can reasonably be expected to result in personal injury, death or severe property or environmental damage. WeEn Semiconductors and its suppliers accept no liability for inclusion and/or use of WeEn Semiconductors products in such equipment or applications and therefore such inclusion and/or use is at the customer's own risk

Quick reference data — The Quick reference data is an extract of the product data given in the Limiting values and Characteristics sections of this document, and as such is not complete, exhaustive or legally binding.

Applications — Applications that are described herein for any of these products are for illustrative purposes only. WeEn Semiconductors makes no representation or warranty that such applications will be suitable for the specified use without further testing or modification.

Customers are responsible for the design and operation of their applications and products using WeEn Semiconductors products, and WeEn Semiconductors accepts no liability for any assistance with applications or customer product design. It is customer's sole responsibility to determine whether the WeEn Semiconductors product is suitable and fit for the customer's applications and products planned, as well as for the planned application and use of customer's third party customer(s). Customers should provide appropriate design and operating safeguards to minimize the risks associated with their applications and products.

WeEn Semiconductors does not accept any liability related to any default, damage, costs or problem which is based on any weakness or default in the customer's applications or products, or the application or use by customer's third party customer(s). Customer is responsible for doing all necessary testing for the customer's applications and products using WeEn Semiconductors products in order to avoid a default of the applications and the products or of the application or use by customer's third party customer(s). WeEn does not accept any liability in this respect.

Limiting values — Stress above one or more limiting values (as defined in the Absolute Maximum Ratings System of IEC 60134) will cause permanent damage to the device. Limiting values are stress ratings only and (proper) operation of the device at these or any other conditions above those given in the Recommended operating conditions section (if present) or the Characteristics sections of this document is not warranted. Constant or repeated exposure to limiting values will permanently and irreversibly affect the quality and reliability of the device.

No offer to sell or license — Nothing in this document may be interpreted or construed as an offer to sell products that is open for acceptance or the grant, conveyance or implication of any license under any copyrights, patents or other industrial or intellectual property rights.

Export control — This document as well as the item(s) described herein may be subject to export control regulations. Export might require a prior authorization from competent authorities.

Non-automotive qualified products — Unless this data sheet expressly states that this specific WeEn Semiconductors product is automotive qualified, the product is not suitable for automotive use. It is neither qualified nor tested in accordance with automotive testing or application requirements. WeEn Semiconductors accepts no liability for inclusion and/or use of non-automotive qualified products in automotive equipment or applications.

In the event that customer uses the product for design-in and use in automotive applications to automotive specifications and standards, customer (a) shall use the product without WEEn Semiconductors' warranty of the product for such automotive applications, use and specifications, and (b) whenever customer uses the product for automotive applications beyond WeEn Semiconductors' specifications such use shall be solely at customer's own risk, and (c) customer fully indemnifies WeEn Semiconductors for any liability, damages or failed product claims resulting from customer design and use of the product for automotive applications beyond WeEn Semiconductors' standard warranty and WeEn Semiconductors' product specifications.

Translations — A non-English (translated) version of a document is for reference only. The English version shall prevail in case of any discrepancy between the translated and English versions.

Trademarks

Notice: All referenced brands, product names, service names and trademarks are the property of their respective owners.