SM8S Series6600W Transient Voltage SuppressorRev.01 - 10 October 2022

Product data sheet

1. General description

SM8S series, 6600W transient voltage suppressor (TVS) in DO218 package, designed to protect electronic circuits against damage induced by lightning surges or other transient voltage events.

2. Features and benefits

- Peak pulse power 6600W @ 10/1000µs waveform
- Meet ISO 7637-2 5a/5b and ISO 16750-2 A/B load dump test (varies by test condition)
- IEC 61000-4-2 ESD 30kV (Air), 30kV (Contact)
- EFT protection of data lines in accordance with IEC 61000-4-4
- · Excellent clamping capability
- Guaranteed high temperature for reflow soldering: 260°C/10sec
- Mold compound complies to UL94V-0 flammability classification
- Meets MSL level 1, per J-STD-020
- Pb-free lead finish
- Halogen free and RoHS compliant

3. Applications

- Power supplies
- Industrial applications
- Power management circuits
- Load switching and lighting

4. Ordering information

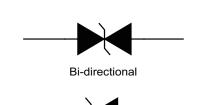
Type number	Package name	Orderable part number	Packing method	Small packing quantity	Package version	Package issue date
SM8SxxXX	DO218	SM8SxxXXJ	Tape and reel	750	DO218J	30-May-2022
eg. SM8S11CA	DO218	SM8S11CAJ	Tape and reel	750	DO218J	30-May-2022

5. Absolute maximum ratings

In accordance with the Absolute Maximum Rating System (IEC 60134). $T_i = 25$ °C unless otherwise specified.

Symbol	Parameter	Conditions	Values	Unit				
Absolute	Absolute maximum rating							
P _{PPM}	peak pulse power	[1]	6600	W				
P _{M(AV)}	steady state power dissipation	on infinite heatsink at T_a = 50 °C	8	W				
I _{FSM}	peak forward surge current	t _p = 8.3 ms; single half sine-wave pulse; duty cycle = 4 pulses per minute maximum; unidirectional units only	700	A				
$V_{\rm F}$	forward on-state voltage	$I_{\rm F}$ = 50 A; unidirectional units only	3.5	V				
T _{stg}	storage temperature range		-55 to 150	°C				
Tj	operating temperature range		-55 to 150	°C				

[1] In accordance with IEC 61643-321 (10/1000 µs current waveform).





Uni-directional



6600W Transient Voltage Suppressor

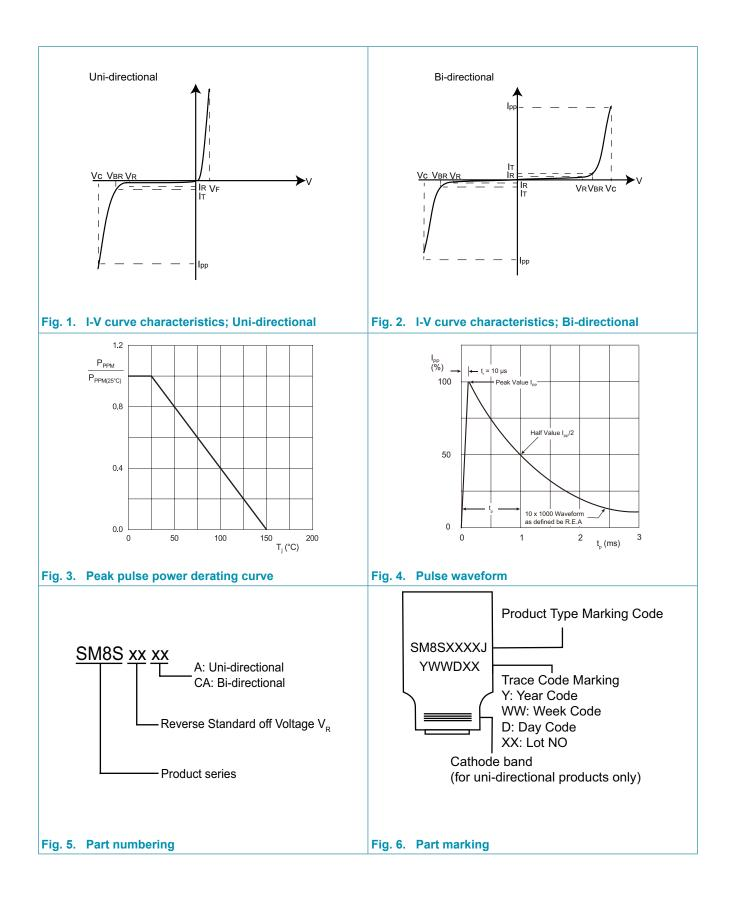
6. Characteristics

$T_j = 25 \ ^{\circ}C \ unless \ otherwise s$	specified.
---	------------

PN (Uni)	PN (Bi)	Reverse Stand off Voltage V _R	Voltag @	down ge V _{BR} l _T /)	Test current I _⊤ (mA)	Max. Clamping Voltage V _c @ I _{pp}	Max. Peak Pulse Current I _{pp}	Maximum Reverse Leakage I _R @ V _R	Mar	king
		(V)	Min	Max		(V)	(A)	(µA)	Uni	Bi
SM8S11A	SM8S11CA	11	12.2	13.5	5	18.2	363	5	SM8S11AJ	SM8S11CAJ
SM8S12A	SM8S12CA	12	13.3	14.7	5	19.9	332	5	SM8S12AJ	SM8S12CAJ
SM8S13A	SM8S13CA	13	14.4	15.9	5	21.5	307	5	SM8S13AJ	SM8S13CAJ
SM8S14A	SM8S14CA	14	15.6	17.2	5	23.2	284	5	SM8S14AJ	SM8S14CAJ
SM8S15A	SM8S15CA	15	16.7	18.5	5	24.4	270	5	SM8S15AJ	SM8S15CAJ
SM8S16A	SM8S16CA	16	17.8	19.7	5	26	253	5	SM8S16AJ	SM8S16CAJ
SM8S17A	SM8S17CA	17	18.9	20.9	5	27.6	239	5	SM8S17AJ	SM8S17CAJ
SM8S18A	SM8S18CA	18	20	22.1	5	29.2	226	5	SM8S18AJ	SM8S18CAJ
SM8S20A	SM8S20CA	20	22.2	24.5	5	32.4	204	5	SM8S20AJ	SM8S20CAJ
SM8S22A	SM8S22CA	22	24.4	26.9	5	35.5	186	5	SM8S22AJ	SM8S22CAJ
SM8S24A	SM8S24CA	24	26.7	29.5	5	38.9	170	5	SM8S24AJ	SM8S24CAJ
SM8S26A	SM8S26CA	26	28.9	31.9	5	42.1	157	5	SM8S26AJ	SM8S26CAJ
SM8S28A	SM8S28CA	28	31.1	34.4	5	45.4	145	5	SM8S28AJ	SM8S28CAJ
SM8S30A	SM8S30CA	30	33.3	36.8	5	48.4	136	5	SM8S30AJ	SM8S30CAJ
SM8S33A	SM8S33CA	33	36.7	40.6	5	53.3	124	5	SM8S33AJ	SM8S33CAJ
SM8S36A	SM8S36CA	36	40	44.2	5	58.1	114	5	SM8S36AJ	SM8S36CAJ
SM8S40A	SM8S40CA	40	44.4	49.1	5	64.5	102	5	SM8S40AJ	SM8S40CAJ
SM8S43A	SM8S43CA	43	47.8	52.8	5	69.4	95.1	5	SM8S43AJ	SM8S43CAJ

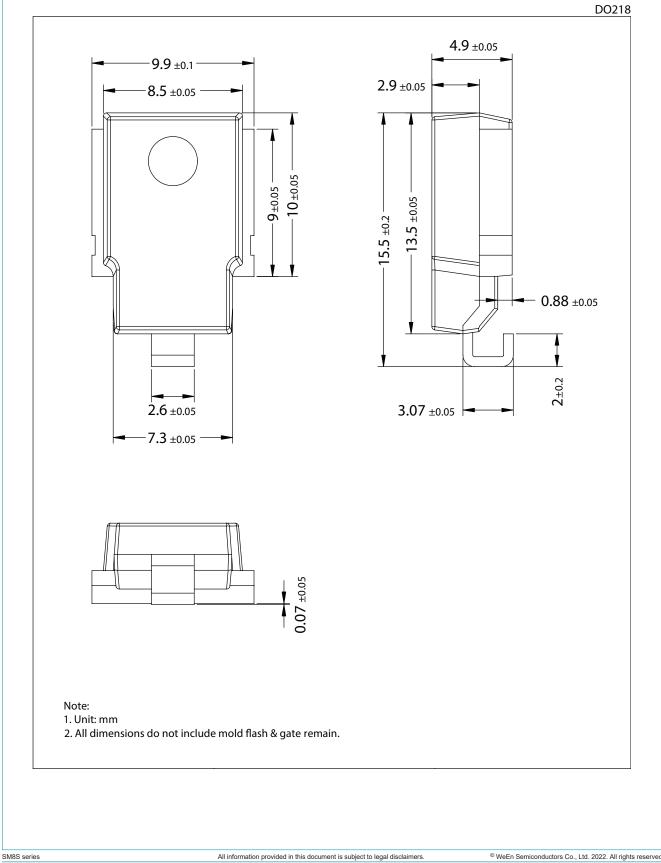
SM8S series

6600W Transient Voltage Suppressor



SM8S series 6600W Transient Voltage Suppressor

7. Package outline



Product data sheet

SM8S series

6600W Transient Voltage Suppressor

8. Legal information

Data sheet status

Document status [1][2]	Product status [3]	Definition
Objective [short] data sheet	Development	This document contains data from the objective specification for product development.
Preliminary [short] data sheet	Qualification	This document contains data from the preliminary specification.
Product [short] data sheet	Production	This document contains the product specification.

Please consult the most recently issued document before initiating or [1] completing a design.

- The term 'short data sheet' is explained in section "Definitions". [2]
- The product status of device(s) described in this document may have [3] changed since this document was published and may differ in case of multiple devices. The latest product status information is available on the Internet at URL http://www.ween-semi.com.

Definitions

Draft - The document is a draft version only. The content is still under internal review and subject to formal approval, which may result in modifications or additions. WeEn Semiconductors does not give any representations or warranties as to the accuracy or completeness of information included herein and shall have no liability for the consequences of use of such information.

Short data sheet — A short data sheet is an extract from a full data sheet with the same product type number(s) and title. A short data sheet is intended for quick reference only and should not be relied upon to contain detailed and full information. For detailed and full information see the relevant full data sheet, which is available on request via the local WeEn Semiconductors sales office. In case of any inconsistency or conflict with the short data sheet, the full data sheet shall prevail.

Product specification — The information and data provided in a Product data sheet shall define the specification of the product as agreed between WeEn Semiconductors and its customer, unless WeEn Semiconductors and customer have explicitly agreed otherwise in writing. In no event however shall an agreement be valid in which the WeEn Semiconductors product is deemed to offer functions and qualities beyond those described in the Product data sheet.

Disclaimers

Limited warranty and liability - Information in this document is believed to be accurate and reliable. However, WeEn Semiconductors does not give any representations or warranties, expressed or implied, as to the accuracy or completeness of such information and shall have no liability for the consequences of use of such information. WeEn Semiconductors takes no responsibility for the content in this document if provided by an information source outside of WeEn Semiconductors.

In no event shall WeEn Semiconductors be liable for any indirect, incidental, punitive, special or consequential damages (including - without limitation lost profits, lost savings, business interruption, costs related to the removal or replacement of any products or rework charges) whether or not such damages are based on tort (including negligence), warranty, breach of contract or any other legal theory.

Notwithstanding any damages that customer might incur for any reason whatsoever, WeEn Semiconductors' aggregate and cumulative liability towards customer for the products described herein shall be limited in accordance with the Terms and conditions of commercial sale of WeEn Semiconductors

Right to make changes --- WeEn Semiconductors reserves the right to make changes to information published in this document, including without limitation specifications and product descriptions, at any time and without notice. This document supersedes and replaces all information supplied prior to the publication hereof.

Suitability for use — WeEn Semiconductors products are not designed, authorized or warranted to be suitable for use in life support, life-critical or safety-critical systems or equipment, nor in applications where failure or malfunction of an WeEn Semiconductors product can reasonably be expected to result in personal injury, death or severe property or environmental damage. WeEn Semiconductors and its suppliers accept no liability for inclusion and/or use of WeEn Semiconductors products in such equipment or applications and therefore such inclusion and/or use is at the customer's own risk.

Quick reference data - The Quick reference data is an extract of the product data given in the Limiting values and Characteristics sections of this document, and as such is not complete, exhaustive or legally binding.

Applications — Applications that are described herein for any of these products are for illustrative purposes only. WeEn Semiconductors makes no representation or warranty that such applications will be suitable for the specified use without further testing or modification.

Customers are responsible for the design and operation of their applications and products using WeEn Semiconductors products, and WeEn Semiconductors accepts no liability for any assistance with applications or customer product design. It is customer's sole responsibility to determine whether the WeEn Semiconductors product is suitable and fit for the customer's applications and products planned, as well as for the planned application and use of customer's third party customer(s). Customers should provide appropriate design and operating safeguards to minimize the risks associated with their applications and products.

WeEn Semiconductors does not accept any liability related to any default, damage, costs or problem which is based on any weakness or default in the customer's applications or products, or the application or use by customer's third party customer(s). Customer is responsible for doing all necessary testing for the customer's applications and products using WeEn Semiconductors products in order to avoid a default of the applications and the products or of the application or use by customer's third party customer(s). WeEn does not accept any liability in this respect

Limiting values — Stress above one or more limiting values (as defined in the Absolute Maximum Ratings System of IEC 60134) will cause permanent damage to the device. Limiting values are stress ratings only and (proper) operation of the device at these or any other conditions above those given in the Recommended operating conditions section (if present) or the Characteristics sections of this document is not warranted. Constant or repeated exposure to limiting values will permanently and irreversibly affect the quality and reliability of the device.

No offer to sell or license - Nothing in this document may be interpreted or construed as an offer to sell products that is open for acceptance or the grant, conveyance or implication of any license under any copyrights, patents or other industrial or intellectual property rights.

Export control - This document as well as the item(s) described herein may be subject to export control regulations. Export might require a prior authorization from competent authorities.

Non-automotive qualified products - Unless this data sheet expressly states that this specific WeEn Semiconductors product is automotive qualified, the product is not suitable for automotive use. It is neither qualified nor tested in accordance with automotive testing or application requirements. WeEn Semiconductors accepts no liability for inclusion and/or use of nonautomotive qualified products in automotive equipment or applications.

In the event that customer uses the product for design-in and use in automotive applications to automotive specifications and standards, customer (a) shall use the product without WeEn Semiconductors' warranty of the product for such automotive applications, use and specifications, and (b) whenever customer uses the product for automotive applications beyond WeEn Semiconductors' specifications such use shall be solely at customer's own risk, and (c) customer fully indemnifies WeEn Semiconductors for any liability, damages or failed product claims resulting from customer design and use of the product for automotive applications beyond WeEn Semiconductors' standard warranty and WeEn Semiconductors' product specifications.

6600W Transient Voltage Suppressor

Translations — A non-English (translated) version of a document is for reference only. The English version shall prevail in case of any discrepancy between the translated and English versions.

Trademarks

Notice: All referenced brands, product names, service names and trademarks are the property of their respective owners.